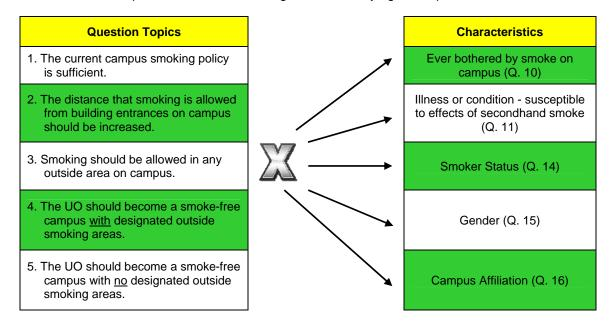
Summary

The Smoke Free Survey was designed with the intention of soliciting the opinions of faculty, students, and staff about smoking on the University of Oregon campus and the possibility of making the UO a smoke-free campus. The survey items were based on questions and issues identified by the Smoke Free Task Force. All current faculty, students, and staff were invited to participate in the survey via an email that directed them to the web-based survey.

Procedure:

- ➤ The Smoke Free Survey was available for three weeks, although the majority of respondents completed it within the first few days of receiving the email invitation.
- The full record-level data file was provided by the web developer in Business Affairs and included 4,983 entries. Duplicate entries were identified by using a combination of IP addresses, time of day the survey was completed, and similarity of responses. After removing all suspected duplicate records, the final sample totaled 4,769.
- ➤ The final sample was compared to the University of Oregon population to determine if the sample was representative of the population. Comparisons were made across employee types (faculty, classified staff, officer of administration) and student types (freshman, sophomore, junior, senior/postbac, graduate). Both groups were also broken out by gender in a separate comparison.
- Analyses were then run to report overall response frequencies to each survey item.
- Frequencies were also reported by employee type for questions 6 and 7. These two questions were targeted only to employees in order to determine employee beliefs about the impact that making the UO campus completely smoke-free or smoke-free with designated smoking areas would have on job performance.
- Frequencies for questions 8 and 9 were reported by student level. These two questions addressed students' beliefs about the impact or likelihood that the UO being a completely smoke-free or smoke-free with designated smoking areas would have had on their consideration and/or enrollment at the UO.
- Additional analyses were also conducted that looked at the responses given to questions 1 through 5 in more detail. These five questions were intended to gauge respondents' opinions about the current campus smoking policy as well as their opinions about the options of having a completely smoke-free campus or a smoke-free campus with designated smoking areas. Each of the five questions was broken out by self-reported classification within five descriptive characteristic categories collected on the survey (questions 10, 11, 14, 15, and 16). Please see Table 1 for descriptions of the topics addressed by questions 1 through 5 and the five characteristics that were used to stratify responses to them.

Table 1. Topics of Questions 1 through 5 and Stratifying Descriptive Characteristics



A final analysis was conducted to examine the relationship between respondents' opinions about having a smoke-free campus with designated outside smoking areas versus having a completely smoke-free campus with no designated outside smoking areas. Responses were grouped by employee type, student level, and gender.

Results:

Comparison of Survey Sample to Campus Population

- The final sample of 4,769 was compared to the University of Oregon population (N = 24,604) across employee and student types as well as gender.
 - Overall, employees participated at a higher rate than they were represented in the campus population (37% vs. 21%, respectively). Further differences were seen in the employee type groups, with 32% of faculty participating compared to representing 41% of the campus employee population. Classified staff showed the opposite trend with a participation rate of 42% and a population representation of 34%. Officers of administration participated in the survey at a rate that was essentially the same as their population representation (27% and 26%, respectively). Table 2 provides a detailed comparison of employee survey participants to the campus employee population.
 - Student participation rates were generally similar to student population representation. Although freshmen participated at a rate 4% lower than they appeared in the population (19% vs. 23%, respectively), all other student groups were within 2% of their respective population groups. Table 2 provides a detailed comparison of student survey participants to the campus student population.

- When comparing the survey sample to the campus population by gender, one must be somewhat cautious because sample participants were able to select options other than male or female. In both the employee and student samples, the rate of response for transgender or prefer not to respond combined to equal 3% of the sample. However, campus population data did not have these options, so there is a potential 3% variance in rates of representation for males and females in the campus population.
- Overall, women participated at a slightly higher rate than seen in the campus population while men participated at a lower rate (females, 57% vs. 53%; males, 40% vs. 47%, respectively). This pattern was more apparent among employees (females 62% vs. 55%; males 35% vs. 45%) than among students (females 55% vs. 52%; males 42% vs. 48%) but the trend was the same for both groups. Table 3 provides a detailed comparison of survey participants to the campus population by gender.

Tables 2 and 3. Comparisons of Smoke Free Survey Participants to the Campus Population

Table 2. Comparison of Smoke Free Survey Participants to Campus Employee and Student Populations				
	Sur Partici	-	Camp	ous
Employee Type	<u>N</u>	%	<u>N</u>	%
Faculty	407	32%	1,714	41%
Classified Staff	541	42%	1,435	34%
Officers of Admin.	342	27%	1,079	26%
All Staff	883	68%	2,514	59%
All Employees	1,290	100%	4,228	100%
% of Total Sample/Population 37% 21%				
Student Level	<u>N</u>	%	<u>N</u>	%
Student Level Freshmen	<u>N</u> 652	% 19%	<u>N</u> 4,677	<mark>%</mark> 23%
	_			7.0
Freshmen	652	19%	4,677	23%
Freshmen Sophomores	652 592	19% 17%	4,677 3,487	23% 17%
Freshmen Sophomores Juniors	652 592 689	19% 17% 20%	4,677 3,487 3,705	23% 17% 18%
Freshmen Sophomores Juniors Seniors/Postbacs	652 592 689 858	19% 17% 20% 25%	4,677 3,487 3,705 4,812	23% 17% 18% 24%
Freshmen Sophomores Juniors Seniors/Postbacs All Undergraduates	652 592 689 858 2,791	19% 17% 20% 25% 80%	4,677 3,487 3,705 4,812 16,681	23% 17% 18% 24% 82%
Freshmen Sophomores Juniors Seniors/Postbacs All Undergraduates Graduate Students	652 592 689 858 2,791 688	19% 17% 20% 25% 80% 20%	4,677 3,487 3,705 4,812 16,681 3,695	23% 17% 18% 24% 82% 18%

Table 3. Compari Participants to the		pus P		_
Survey Participants Campus				
Employees	<u>N</u>	%	<u>N</u>	%
Males	451	35%	1,897	45%
Females	806	62%	2,331	55%
Other	33	3%		
All Faculty & Staff	1,290	100%	4,228	100%
Students	<u>N</u>	%	<u>N</u>	%
Males	1,471	42%	9,737	48%
Females	1,921	55%	10,639	52%
Other	87	3%		
All Students	3,479	100%	20,376	100%
All Participants	<u>N</u>	%	<u>N</u>	%
Males	1,922	40%	11,634	47%
Females	2,727	57%	12,970	53%
Other	120	3%		
TOTAL	4,769	100%	24,604	100%

Note: Colors are enhanced to accommodate black & white printing.

 Although the survey sample did not always reflect the campus population, opinion surveys can tolerate more variation between the sample and the population than other types of surveys. Therefore, it was determined that additional analyses were appropriate.

Descriptive Information about Survey Respondents

- ➤ Women represented 57% of the survey sample, men represented 40%, and 2% of participants preferred not to respond. Only 15 respondents (0.3%) indicated that they were transgender. Because of the small number of respondents in who were transgender or preferred not to respond, these two categories were combined into "other" for all gender analyses. When combined, the two categories accounted for 3% of the total sample.
- > Employees represented 37% of the survey and students 73%.
 - Within the employee sample, 32% of participants were faculty, 42% were classified staff, and 27% were officers of administration. Sixty-two percent of employee participants were female, 35% were male, and 3% were other.
 - Participation by upper level students was slightly higher than by lower level students. Within the student sample, 19% of participants were freshmen, 17% were sophomores, 20% were juniors, 25% were seniors, and 20% were graduate students. Fifty-five percent of the student sample was female, 42% was male, and 3% was other.
- When asked whether they were ever bothered by second hand smoke on campus, 25% of respondents said that they were never bothered, 38% were occasionally bothered, and 37% were often bothered.
- > Twenty percent of respondents indicated that they had an illness or condition that made them susceptible to problems related to second hand smoke.
- ➤ The majority of respondents (~67%) were on campus for at least 24 hours per week, and approximately 50% reported being on campus 40 hours or more.
- Overall, 81% of respondents were non-smokers, with 66% having never smoked and 15% being ex-smokers.
 - Employees and students had similar rates of having never smoked (63% and 66%, respectively), trying to quit (2% and 2%), and being regular smokers (4% and 5%, respectively). However, 25% of employees indicated that they were exsmokers while only 12% of students reported being ex-smokers. Conversely, only 6% of employees reported being occasional smokers while 15% of students were occasional smokers. Table 4 compares the smoking status of employees and students.

Smoking Status	Employees		Stuc	lents
Never smoked	819	63%	2,305	66%
Ex-smoker	323	25%	412	12%
Trying to quit	20	2%	73	2%
Occasional smoker	73	6%	525	15%
Regular smoker	55	4%	164	5%
Total	1,290	100%	3,479	100%

Table 4. Smoking Status of Employees and Students

Current UO Smoking Policy

➤ Overall, 58% of respondents disagreed that the current campus policy prohibiting smoking within 10 feet of the entrances of campus buildings is sufficient, and 65% agreed that the policy should be changed to increase the distance that smoking is allowed from building entrances. Tables 5 and 6 show overall response rates to questions #1 and #2.

Table 5. Responses to Question #1

The current campus policy that prohibits smoking within 10 feet of the entrances of all campus buildings is sufficient. N % Strongly Agree 953 20.0% 960 20.1% Agree 1,301 27.3% Disagree 1,479 31.0% Strongly Disagree No Basis for Opinion 76 1.6% 100.0% **TOTAL Responses** 4,769

Table 6. Responses to Question #2

The current campus policy that prohibits smoking within 10 feet of the entrances of all campus buildings should be changed to increase the distance that smoking is allowed from building entrances on campus.

	<u>N</u>	%
Strongly Agree	1,926	40.4%
Agree	1,180	24.7%
Disagree	696	14.6%
Strongly Disagree	748	15.7%
No Basis for Opinion	219	4.6%
TOTAL Responses	4,769	100.0%

As would be expected by the responses to questions #1 and #2, 67% of respondents disagreed that smoking should be allowed in any outside area on campus. Table 7 shows the overall responses to question #3.

Smoking should be allowed in any outside area on campus.				
<u>N</u> %				
Strongly Agree	762	16.0%		
Agree	671	14.1%		
Disagree	1,312	27.5%		
Strongly Disagree	1,903	39.9%		
No Basis for Opinion	121	2.5%		
TOTAL Responses 4,769 100.0%				

Table 7. Responses to Question #3

- Not surprisingly, survey participants who reported being often bothered by second hand smoke or having an illness or condition that makes them susceptible to the effects of second hand smoke strongly disagreed that the current 10-foot smoking policy is sufficient (64% and 59%, respectively). When the "disagree" and "strongly disagree" options were combined, 92% of those often bothered and 86% of those with an illness or condition did not believe that the current policy is sufficient.
 - The opposite trend was found for survey participants who reported never being bothered by second hand smoke. A total of 90% agreed that the current policy is sufficient, with 58% indicating strong agreement with the statement.
 - Survey participants who reported not having an illness or condition were more moderate, with 46% indicating that the current policy is sufficient and 52% indicating that it is not sufficient.
 - Survey participants who reported being occasionally bothered by second hand smoke also disagreed that the current policy is sufficient, but the response was more moderate than for those often bothered with 58% indicating that the current policy is not sufficient.
- Responses to the questions of whether the current smoking policy should be changed to increase the distance that smoking is allowed from building entrances and whether smoking should be allowed in any outside area generally reflected the response pattern seen above.
 - Survey participants who reported often being bothered by second hand smoke or having an illness or condition had very similar response rates to the questions as they had to whether the current smoking policy is sufficient. Of those often bothered, 92% agreed that the current policy should be changed and 95% disagreed that smoking should be allowed in any outside area. Those with an illness or condition had response rates of 86% and 88%, respectively.

- Survey participants who reported never or occasionally being bothered by second hand smoke also reflected similar patterns to their responses to whether the current smoking policy is sufficient, but those never bothered were more likely to disagree that the distance in the current policy should be increased (78%) and more likely to agree that smoking should be allowed anywhere on campus (78%). While only 58% of those occasionally bothered by smoke indicated that the current policy is sufficient, 71% agreed that the distance in the current policy should be increased. Seventy-one percent also disagreed that smoking should be allowed in any outside area on campus.
- While those reporting no illness or condition had little difference in their opinions about whether the current smoking policy is sufficient, 60% indicated that the distance in the current policy should be increased and 62% disagreed that smoking should be allowed in any outside area.
- ➤ When participants were compared by smoking status on the questions of whether the current campus smoking policy is sufficient, if it should be changed to increase the distance that smoking is allowed from building entrances, or if smoking should be allowed in any outside area on campus, their responses reflected trends already seen above.
 - Participants who had never smoked disagreed that the current policy is sufficient (72%), agreed that the distance in the current policy should be increased (77%), and disagreed that smoking should be allowed in any outside area (81%). Exsmokers also disagreed (51%), agreed (59%), and disagreed (63%), but with less intensity.
 - Survey respondents who identified themselves as trying to quit, being an occasional smoker, or being a regular smoker demonstrated the opposite pattern.
 - Regular smokers were the most emphatic in their responses, with 90% agreeing that the current smoking policy is sufficient, 78% disagreeing that the distance in the current policy should be increased, and 89% agreeing that smoking should be allowed in any outside area.
 - Somewhat surprisingly, those trying to quit and occasional smokers had very similar response rates, with 75% and 77% agreeing that the current smoking policy is sufficient, 60% and 66% disagreeing that the distance in the current policy should be increased, and 68% and 67% agreeing that smoking should be allowed in any outside area.
- ➤ Men and women generally agreed in their responses to each question, but women showed stronger opinions about each issue. This was also evident in survey participation rates. Women represented 57% of the overall sample, 62% of employee participants, and 55% of students. Men represented 40% of the overall sample, 35% of employees, and 42% of students.

- Men were essentially split in their opinion about the current smoking policy, with 48% agreeing that it was sufficient and 50% disagreeing. Sixty-five percent of women disagreed that the current policy is sufficient.
- Fifty-six percent of men and 73% of women agreed that the distance in the current policy should be increased.
- Similarly, 58% of men and 75% of women disagreed that smoking should be allowed in any outside area on campus.
- Employees and students also agreed in their responses to the three questions, but employees had more definite opinions.
 - Overall, 66% of employees and 55% of students disagreed that the current smoking policy is sufficient; 71% of employees and 63% of students agreed that the distance in the current policy should be increased; and 73% of employees and 65% of students disagreed that smoking should be allowed in any outside area.
 - Within the sample of employees, the trend of responses indicated that faculty, officers of administration, and classified staff had similar opinions about each question. However, while the response rates for faculty and officers of administration were very similar, classified staff had somewhat lower rates of agreement or disagreement.
 - → 69% of faculty, 71% of OAs, and 62% of classified staff disagreed that the current campus policy is sufficient.
 - → 73% of faculty, 74% of OAs, and 68% of classified staff agreed that the distance in the current policy should be increased.
 - → 78% of faculty, 75% of OAs, and 68% of classified staff disagreed that smoking should be allowed in any outside area.
 - Graduate students' response rates were more closely aligned with those of classified staff than undergraduate students, with 59% disagreeing that the current smoking policy is sufficient; 66% agreeing that the distance in the current policy should be increased; and 70% disagreeing that smoking should be allowed in any outside area.
 - The degree of agreement or disagreement was slightly lower for the combined group of freshmen and sophomores than for the combined group of juniors and seniors.
 - → 52% of freshmen and sophomores and 57% of juniors and seniors disagreed that the current smoking policy is sufficient.

- → 60% of freshmen and sophomores and 63% of juniors and seniors agreed that the distance in the current policy should be increased.
- → 62% of freshmen and sophomores and 66% of juniors and seniors disagreed that smoking should be allowed in any outside area.

Possibility of a Smoke-Free Campus

Responses to the questions asking if the UO should become a smoke-free campus with the exception of designated outside smoking areas (question #4) or if the UO should become a completely smoke-free campus with no designated outside smoking areas (question #5) showed different response patterns. Response rates to question #4 (designated smoking areas) were relatively evenly distributed across the "strongly agree," "agree," "disagree," and "strongly disagree" options, while the responses to question #5 (completely smoke-free) were less consistent, ranging from 38% "strongly agree" to 11% "agree." Table 8 shows overall responses to question #4 and table 9 shows overall responses to question #5.

Table 8. Responses to Question #4

The UO should become a smoke-free campus with the exception of designated outside smoking areas strategically located across campus. N % Strongly Agree 1,313 27.5% 1,298 27.2% Agree 975 20.4% Disagree Strongly Disagree 1,059 22.2% 124 No Basis for Opinion 2.6%

4,769

Table 9. Responses to Question #5

The UO should become a smoke-free campus with no designated outside smoking areas.				
	<u>N</u>	%		
Strongly Agree	1,006	21.1%		
Agree	528	11.1%		
Disagree	1,267	26.6%		
Strongly Disagree	1,816	38.1%		
No Basis for Opinion	152	3.2%		
TOTAL Responses 4,769 100.0%				

Responses to the two questions provided an interesting intersection with 55% of respondents agreeing that the UO should be smoke-free with designated smoking areas and 65% disagreeing that the UO should be completely smoke-free with no designated smoking areas.

100.0%

➤ With only one exception, all demographic groups showed the same pattern of agreement with the UO becoming smoke-free with designated smoking areas and disagreement with the UO becoming completely smoke-free. Only men had a slightly higher rate of disagreement with the UO becoming smoke-free with designated smoking areas than agreement (52% vs. 46%, respectively). Table 10 shows overall rates of agreement and disagreement with the two smoke-free campus options. Tables for individual demographic groups are located at the end of this report.

TOTAL Responses

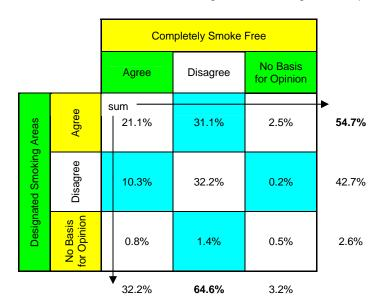


Table 10. Overall Agreement & Disagreement with Completely Smoke-Free and Smoke-Free with Designated Smoking Areas Options

- ➤ The follow-up questions that targeted employees' opinions about the impact that either smoke-free campus option would have on their ability to do their jobs showed that the majority of employees did not believe that a smoke-free campus with or without designated smoking areas would impact their job performance. Although approximately 24% of employees indicated that they had no basis for opinion or did not respond to the questions, the relative differences between employees indicating that they would be impacted by a completely smoke-free campus or a smoke-free campus with designated smoking areas and those indicating that they would not be impacted were great enough to allow one to interpret that most employees' job performance would not be affected if either smoke-free option was implemented.
 - When asked whether a completely smoke-free campus would impact their ability to do their jobs, 70% of employees indicated that it would not impact their job performance and 7% indicated that it would. Of the 70% indicating that there would be no impact on them, 56% selected the strongly supported this opinion. Table 11 shows overall employee responses to question #6.
 - The related question that asked whether a smoke-free campus with designated smoking areas would impact their ability to do their jobs had a very similar response pattern, with 68% of employees indicating that it would not affect their job performance and 8% indicating that it would. Table 12 shows overall employee responses to question #7.

Table 11. Responses to Question #6

Establishing the UO as a completely smoke free campus would negatively affect my ability to do my job. N ~All Employees~ % 56 4.3% Strongly Agree Agree 36 2.8% Disagree 182 14.1% Strongly Disagree 717 55.6% 5.0% No Basis for Opinion 65 No Response 234 18.1% 1,290 100.0% **TOTAL Responses**

Table 12. Responses to Question #7

Establishing the UO as a smoke free campus with designated outside smoking areas would negatively affect my ability to do my job.				
~All Employees~ <u>N</u> %				
Strongly Agree	52	4.0%		
Agree	49	3.8%		
Disagree	277	21.5%		
Strongly Disagree	602	46.7%		
No Basis for Opinion	75	5.8%		
No Response 235 18.2%				
TOTAL Responses 1,290 100.0%				

Students were asked similar follow-up questions that targeted their opinions about the impact that either smoke-free option would have had on their decision to apply and/or attend the UO. A smaller percentage of students indicated that they had no basis for opinion, but 69% failed to respond to either question. Of the approximately 1,000 students who did respond and had a basis for opinion, the majority indicated that a smoke-free campus would not have impacted their decision to apply and/or attend the University of Oregon. Table 13 shows overall student responses to question #8 and table 14 shows overall responses to question #9.

Table 13. Responses to Question #8

The UO being a completely smoke free campus would have negatively affected my decision to apply and/or attend.				
~Total Students~	<u>N</u>	%		
Strongly Agree	100	2.8%		
Agree	83	2.2%		
Disagree	196	5.9%		
Strongly Disagree	630	17.8%		
No Basis for Opinion	70	2.2%		
No Response 2,400 69.0%				
TOTAL Responses 3,479 100.0%				

Table 14. Responses to Question #9

The UO being a smoke free campus with designated outside smoking areas would have negatively affected my decision to apply and/or attend.				
~Total Students~	<u>N</u>	%		
Strongly Agree	73	2.1%		
Agree	74	2.3%		
Disagree	292	8.1%		
Strongly Disagree	548	16.0%		
No Basis for Opinion	92	2.5%		
No Response	2,400	69.0%		
TOTAL Responses 3,479 100.0%				

Discussion:

The overall message of the Smoke-Free Campus Survey is that the majority of individuals on campus are ready to support a move to having the University of Oregon campus be smoke-free with only designated outside smoking areas. Many of those on campus find that they are at least occasionally bothered by second hand smoke, which likely is the driving reason that a large percentage of people believe that the current campus smoking policy that prohibits smoking within 10-feet of campus building entrances is not sufficient and needs to be changed to increase the 10-foot distance that smoking is allowed from campus building entrances. Additionally, the majority of employees and students believe that smoking should <u>not</u> be allowed in any outside area on campus.

Assuming that many of those who participated in the survey have strong opinions about the issue, one could argue that the overall tendency for participants' responses to support decreasing exposure to second-hand smoke by controlling where smoking is allowed represents the general opinion of the population.

It is interesting, however, that even participants who demonstrated strong disdain for smoking were not willing to say that smokers should be denied the ability to smoke anywhere on campus by having the University of Oregon become completely smokefree. It seems clear that although a completely smoke-free campus would not actually impact the majority of the population, and in some cases would have positive results, the majority is not willing to completely eliminate the minority's access to a place where they can satisfy the needs of their addiction to tobacco.

Response Frequencies to Smoke Free Campus Survey

Overall Responses to Individual Questions

Q1. The current campus policy that prohibits smoking within 10 feet of the entrances of all campus buildings is sufficient.

	<u>N</u>	%
Strongly Agree	953	20.0%
Agree	960	20.1%
Disagree	1,301	27.3%
Strongly Disagree	1,479	31.0%
No Basis for Opinion	76	1.6%
TOTAL Responses	4,769	100.0%

Q2. The current campus policy that prohibits smoking within 10 feet of the entrances of all campus buildings should be changed to increase the distance that smoking is allowed from building entrances on campus.

	<u>N</u>	%
Strongly Agree	1,926	40.4%
Agree	1,180	24.7%
Disagree	696	14.6%
Strongly Disagree	748	15.7%
No Basis for Opinion	219	4.6%
TOTAL Responses	4,769	100.0%

Q3. Smoking should be allowed in any outside area on campus.

	<u>N</u>	%
Strongly Agree	762	16.0%
Agree	671	14.1%
Disagree	1,312	27.5%
Strongly Disagree	1,903	39.9%
No Basis for Opinion	121	2.5%
TOTAL Responses	4,769	100.0%

Q4. The UO should become a smoke-free campus with the exception of designated outside smoking areas strategically located across campus.

areas strategically located across campus.		
	<u>N</u>	%
Strongly Agree	1,313	27.5%
Agree	1,298	27.2%
Disagree	975	20.4%
Strongly Disagree	1,059	22.2%
No Basis for Opinion	124	2.6%
TOTAL Responses	4,769	100.0%

Q5. The UO should become a smoke-free campus with no designated outside smoking areas.

	<u>N</u>	%
Strongly Agree	1,006	21.1%
Agree	528	11.1%
Disagree	1,267	26.6%
Strongly Disagree	1,816	38.1%
No Basis for Opinion	152	3.2%
TOTAL Responses	4,769	100.0%

Q6. Establishing the UO as a completely smoke free campus would negatively affect my ability to do my job.

All Employees	<u>N</u>	%
Strongly Agree	56	4.3%
Agree	36	2.8%
Disagree	182	14.1%
Strongly Disagree	717	55.6%
No Basis for Opinion	65	5.0%
No Response	234	18.1%
TOTAL Responses	1,290	100.0%

Response Frequencies to Smoke Free Campus Survey

Overall Responses to Individual Questions

Q7. Establishing the UO as a smoke free campus
with designated outside smoking areas would
negatively affect my ability to do my job.

All Employees	<u>N</u>	%
Strongly Agree	52	4.0%
Agree	49	3.8%
Disagree	277	21.5%
Strongly Disagree	602	46.7%
No Basis for Opinion	75	5.8%
No Response	235	18.2%
TOTAL Responses	1,290	100.0%

Q8. The UO being a completely smoke free campus
would have negatively affected my decision to apply
and/or attend.

All Students	<u>N</u>	%
Strongly Agree	100	2.9%
Agree	83	2.4%
Disagree	196	5.6%
Strongly Disagree	630	18.1%
No Basis for Opinion	70	2.0%
No Response	2,400	69.0%
TOTAL Responses	3,479	100.0%

Q9. The UO being a smoke free campus with designated outside smoking areas would have negatively affected my decision to apply and/or

All Students	<u>N</u>	%
Strongly Agree	73	2.1%
Agree	74	2.1%
Disagree	292	8.4%
Strongly Disagree	548	15.8%
No Basis for Opinion	92	2.6%
No Response	2,400	69.0%
TOTAL Responses	3,479	100.0%

Q10. Are you ever bothered by second hand smoke on campus?

	<u>N</u>	%
Never	1,179	24.7%
Occasionally	1,808	37.9%
Often	1,782	37.4%
TOTAL Responses	4,769	100.0%

Q11. Do you have an illness or condition that
makes you susceptible to physical difficulties as a
result of being exposed to secondhand smoke?

	<u>N</u>	%
No	3,831	80.3%
Yes	938	19.7%
TOTAL Responses	4,769	100.0%

Q12. On average, how many days per week are you
on campus?

	<u>N</u>	%
1 to 3 Days per Week	287	6.0%
4 to 5 Days per Week	2,526	53.0%
6 to 7 Days per Week	1,956	41.0%
TOTAL Responses	4,769	100.0%

Q13. On average, how many hours per day are y	ou
on campus?	

on campus?		
	<u>N</u>	%
1 to 3 Hours	268	5.6%
4 to 6 Hours	1,646	34.5%
7 to 8 Hours	1,112	23.3%
More Than 8 Hours	1,743	36.5%
TOTAL Responses	4,769	100.0%

Q14. Which of the following best applies to you?

	<u>N</u>	%
Never smoked	3,124	65.5%
Ex-smoker	735	15.4%
Trying to quit	93	2.0%
Occasional smoker	598	12.5%
Regular smoker	219	4.6%
TOTAL Responses	4,769	100.0%

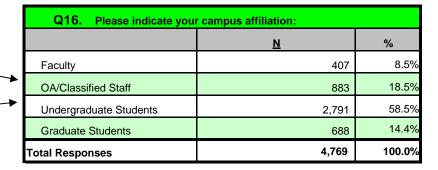
Q15. What is your gender?

	<u>N</u>	%
Female	2,727	57.2%
Male	1,922	40.3%
Prefer not to respond	105	2.2%
Transgender	15	0.3%
TOTAL Responses	4,769	100.0%

Response Frequencies to Smoke Free Campus Survey

Overall Responses to Individual Questions

Q16. Please indicate your campus affiliation:		
	<u>N</u>	%
Faculty	407	8.5%
Officer of Administration	342	7.2%
Staff, Classified	541	11.3%
Student, Freshman	652	13.7%
Student, Sophomore	592	12.4%
Student, Junior	689	14.4%
Student, Senior	858	18.0%
Student, Graduate Student	688	14.4%
TOTAL Responses	4,769	100.0%



Response Frequencies to April 2008 Smoke Free Campus Survey

Impact on Ability to Do Job or Apply/Attend by Employee or Student Type

Q6. Establishing the UO as a completely smoke free campus would negatively affect my ability to do my job.

~All Employees~	<u>N</u>	%
Strongly Agree	56	4.3%
Agree	36	2.8%
Disagree	182	14.1%
Strongly Disagree	717	55.6%
No Basis for Opinion	65	5.0%
No Response	234	18.1%
TOTAL Responses	1,290	100.0%

Q6a. Establishing the UO as a completely smoke free campus would negatively affect my ability to do my job.

Faculty	<u>N</u>	%
Strongly Agree	16	3.9%
Agree	12	2.9%
Disagree	58	14.3%
Strongly Disagree	246	60.4%
No Basis for Opinion	16	3.9%
No Response	59	14.5%
TOTAL Responses	407	100.0%

Q6b. Establishing the UO as a completely smoke free campus would negatively affect my ability to do my job.

Staff, Classified	<u>N</u>	%
Strongly Agree	30	5.5%
Agree	15	2.8%
Disagree	75	13.9%
Strongly Disagree	252	46.6%
No Basis for Opinion	31	5.7%
No Response	138	25.5%
TOTAL Responses	541	100.0%

Q6c. Establishing the UO as a completely smoke free campus would negatively affect my ability to do my job.

Officers of Admin.	<u>N</u>	%
Strongly Agree	10	2.9%
Agree	9	2.6%
Disagree	49	14.3%
Strongly Disagree	219	64.0%
No Basis for Opinion	18	5.3%
No Response	37	10.8%
TOTAL Responses	342	100.0%

Q7. Establishing the UO as a smoke free campus with designated outside smoking areas would negatively affect my ability to do my job.

~All Employees~	<u>N</u>	%
Strongly Agree	52	4.0%
Agree	49	3.8%
Disagree	277	21.5%
Strongly Disagree	602	46.7%
No Basis for Opinion	75	5.8%
No Response	235	18.2%
TOTAL Responses	1,290	100.0%

Q7a. Establishing the UO as a smoke free campus with designated outside smoking areas would negatively affect my ability to do my job.

Faculty	<u>N</u>	%
Strongly Agree	15	3.7%
Agree	22	5.4%
Disagree	83	20.4%
Strongly Disagree	208	51.1%
No Basis for Opinion	19	4.7%
No Response	60	14.7%
TOTAL Responses	407	100.0%

Q7b. Establishing the UO as a smoke free campus with designated outside smoking areas would negatively affect my ability to do my job.

Staff, Classified	<u>N</u>	%
Strongly Agree	25	4.6%
Agree	17	3.1%
Disagree	127	23.5%
Strongly Disagree	200	37.0%
No Basis for Opinion	35	6.5%
No Response	137	25.3%
TOTAL Responses	541	100.0%

Q7c. Establishing the UO as a smoke free campus with designated outside smoking areas would negatively affect my ability to do my job.

Officers of Admin.	<u>N</u>	%
Strongly Agree	12	3.5%
Agree	10	2.9%
Disagree	67	19.6%
Strongly Disagree	194	56.7%
No Basis for Opinion	21	6.1%
No Response	38	11.1%
TOTAL Responses	342	100.0%

Response Frequencies to April 2008 Smoke Free Campus Survey

Impact on Ability to Do Job or Apply/Attend by Employee or Student Type

Q8. The UO being a completely smoke free campus would
have negatively affected my decision to apply and/or
attend.

attenu.		
~Total Students~	<u>N</u>	%
Strongly Agree	100	2.8%
Agree	83	2.2%
Disagree	196	5.9%
Strongly Disagree	630	17.8%
No Basis for Opinion	70	2.2%
No Response	2,400	69.0%
TOTAL Responses	3,479	100.0%

Q9. The UO being a smoke free campus with designated
outside smoking areas would have negatively affected my
decision to apply and/or attend.

~Total Students~	<u>N</u>	%
Strongly Agree	73	2.1%
Agree	74	2.3%
Disagree	292	8.1%
Strongly Disagree	548	16.0%
No Basis for Opinion	92	2.5%
No Response	2,400	69.0%
TOTAL Responses	3,479	100.0%

Q8a. The UO being a completely smoke free campus would have negatively affected my decision to apply and/or attend.

attend.		
Undergraduate Students	<u>N</u>	%
Strongly Agree	88	3.2%
Agree	68	2.4%
Disagree	154	5.5%
Strongly Disagree	506	18.1%
No Basis for Opinion	59	2.1%
No Response	1,916	68.6%
TOTAL Responses	2,791	100.0%

Q9a. The UO being a smoke free campus with designated outside smoking areas would have negatively affected my decision to apply and/or attend.

Undergraduate Students	<u>N</u>	%
Strongly Agree	62	2.2%
Agree	64	2.3%
Disagree	239	8.6%
Strongly Disagree	434	15.5%
No Basis for Opinion	76	2.7%
No Response	1,916	68.6%
TOTAL Responses	2,791	100.0%

Q8b. The UO being a completely smoke free campus would have negatively affected my decision to apply and/or attend.

Graduate Students	<u>N</u>	%
Strongly Agree	12	1.7%
Agree	15	2.2%
Disagree	42	6.1%
Strongly Disagree	124	18.0%
No Basis for Opinion	11	1.6%
No Response	484	70.3%
TOTAL Responses	688	100.0%

Q9b. The UO being a smoke free campus with designated outside smoking areas would have negatively affected my decision to apply and/or attend.

Graduate Students	<u>N</u>	%
Strongly Agree	11	1.6%
Agree	10	1.5%
Disagree	53	7.7%
Strongly Disagree	114	16.6%
No Basis for Opinion	16	2.3%
No Response	484	70.3%
TOTAL Responses	688	100.0%

Response Frequencies to Smoke Free Campus Survey

Q1 through Q5 by Are you ever bothered by second hand smoke on campus? (Q10)

Q1. The current campus policy that prohibits smoking within 10 feet of the entrances of all campus buildings is sufficient.

Bothered - NEVER Bothered - OCCASIONALLY		Bothered - OFTEN			Bothered - TOTAL						
	<u>N</u>	%		<u>N</u>	%		<u>N</u>	%		<u>N</u>	%
Strongly Agree	680	57.7%	Strongly Agree	206	11.4%	Strongly Agree	67	3.8%	Strongly Agree	953	20.0%
Agree	380	32.2%	Agree	512	28.3%	Agree	68	3.8%	Agree	960	20.1%
Disagree	64	5.4%	Disagree	746	41.3%	Disagree	491	27.6%	Disagree	1,301	27.3%
Strongly Disagree	31	2.6%	Strongly Disagree	304	16.8%	Strongly Disagree	1,144	64.2%	Strongly Disagree	1,479	31.0%
No Basis for Opinion	24	2.0%	No Basis for Opinion	40	2.2%	No Basis for Opinion	12	0.7%	No Basis for Opinion	76	1.6%
TOTAL Responses	1,179	100.0%	TOTAL Responses	1,808	100.0%	TOTAL Responses	1,782	100.0%	TOTAL Responses	4,769	100.0%

Q2. The current campus policy that prohibits smoking within 10 feet of the entrances of all campus buildings should be changed to increase the distance that smoking is allowed from building entrances on campus.

Bothered -	Bothered - NEVER Bothered - OCCASIONALLY		Bothered - OFTEN			Bothered - TOTAL					
	<u>N</u>	%		<u>N</u>	%		<u>N</u>	%		<u>N</u>	%
Strongly Agree	37	3.1%	Strongly Agree	581	32.1%	Strongly Agree	1,308	73.4%	Strongly Agree	1,926	40.4%
Agree	156	13.2%	Agree	693	38.3%	Agree	331	18.6%	Agree	1,180	24.7%
Disagree	354	30.0%	Disagree	290	16.0%	Disagree	52	2.9%	Disagree	696	14.6%
Strongly Disagree	569	48.3%	Strongly Disagree	114	6.3%	Strongly Disagree	65	3.6%	Strongly Disagree	748	15.7%
No Basis for Opinion	63	5.3%	No Basis for Opinion	130	7.2%	No Basis for Opinion	26	1.5%	No Basis for Opinion	219	4.6%
TOTAL Responses	1,179	100.0%	TOTAL Responses	1,808	100.0%	TOTAL Responses	1,782	100.0%	TOTAL Responses	4,769	100.0%

Q3. Smoking should be allowed in any outside area on campus.

Bothered -	NEVER		Bothered - OCC	ASIONAI	LLY	Bothered - (OFTEN		Bothered -	TOTAL	
	<u>N</u>	%									
Strongly Agree	606	51.4%	Strongly Agree	120	6.6%	Strongly Agree	36	2.0%	Strongly Agree	762	16.0%
Agree	309	26.2%	Agree	328	18.1%	Agree	34	1.9%	Agree	671	14.1%
Disagree	183	15.5%	Disagree	743	41.1%	Disagree	386	21.7%	Disagree	1,312	27.5%
Strongly Disagree	45	3.8%	Strongly Disagree	545	30.1%	Strongly Disagree	1,313	73.7%	Strongly Disagree	1,903	39.9%
No Basis for Opinion	36	3.1%	No Basis for Opinion	72	4.0%	No Basis for Opinion	13	0.7%	No Basis for Opinion	121	2.5%
TOTAL Responses	1,179	100.0%	TOTAL Responses	1,808	100.0%	TOTAL Responses	1,782	100.0%	TOTAL Responses	4,769	100.0%

Response Frequencies to Smoke Free Campus Survey

Q1 through Q5 by Are you ever bothered by second hand smoke on campus? (Q10)

Q4. The UO should	d become	a smoke	e-free campus with the	exceptior	n of desig	nated outside smoking	areas st	rategicall	y located across campu	ıs.	
Bothered -	NEVER		Bothered - OCC	ASIONAL	_LY	Bothered - (OFTEN		Bothered -	TOTAL	
	<u>N</u>	%		<u>N</u>	%		<u>N</u>	%		<u>N</u>	%
Strongly Agree	34	2.9%	Strongly Agree	453	25.1%	Strongly Agree	826	46.4%	Strongly Agree	1,313	27.5%
Agree	111	9.4%	Agree	645	35.7%	Agree	542	30.4%	Agree	1,298	27.2%
Disagree	326	27.7%	Disagree	425	23.5%	Disagree	224	12.6%	Disagree	975	20.4%
Strongly Disagree	681	57.8%	Strongly Disagree	223	12.3%	Strongly Disagree	155	8.7%	Strongly Disagree	1,059	22.2%
No Basis for Opinion	27	2.3%	No Basis for Opinion	62	3.4%	No Basis for Opinion	35	2.0%	No Basis for Opinion	124	2.6%
TOTAL Responses	1,179	100.0%	TOTAL Responses	1,808	100.0%	TOTAL Responses	1,782	100.0%	TOTAL Responses	4,769	100.0%

Bothered -	NEVER		Bothered - OCC	ASIONAL	.LY	Bothered -	OFTEN		Bothered -	TOTAL	
	<u>N</u>	%		<u>N</u>	%		<u>N</u>	%		<u>N</u>	%
Strongly Agree	20	1.7%	Strongly Agree	200	11.1%	Strongly Agree	786	44.1%	Strongly Agree	1,006	21.19
Agree	16	1.4%	Agree	212	11.7%	Agree	300	16.8%	Agree	528	11.19
Disagree	105	8.9%	Disagree	679	37.6%	Disagree	483	27.1%	- ŭ		
Strongly Disagree	1,028	87.2%	Strongly Disagree	630	34.8%	Strongly Disagree	158	8.9%	Strongly Disagree	1,816	38.19
No Basis for Opinion	10	0.8%	No Basis for Opinion	87	4.8%	No Basis for Opinion	55	3.1%	No Basis for Opinion	152	3.2%
TOTAL Responses	1,179	100.0%	TOTAL Responses	1,808	100.0%	TOTAL Responses	1,782	100.0%	TOTAL Responses	4,769	100.0%
	•						•				
Percent of Total Resp	onses:	24.7%			37.9%			37.4%			100.0%

Response Frequencies to Smoke Free Campus Survey

Q1 through Q5 by What is your gender? (Q15)

Q1. The current campus policy that prohibits smoking within 10 feet of the entrances of all campus buildings is sufficient.

Gender - N	MALE		Gender - F	MALE		Gender - TRANSG RESPON		/ NO	Gender - T	OTAL	
	<u>N</u>	%		<u>N</u>	%		<u>N</u>	%		<u>N</u>	%
Strongly Agree	516	26.8%	Strongly Agree	391	14.3%	Strongly Agree	46	38.3%	Strongly Agree	953	20.0%
Agree	411	21.4%	Agree	518	19.0%	Agree	31	25.8%	Agree	960	20.1%
Disagree	413	21.5%	Disagree	866	31.8%	Disagree	22	18.3%	Disagree	1,301	27.3%
Strongly Disagree	551	28.7%	Strongly Disagree	909	33.3%	Strongly Disagree	19	15.8%	Strongly Disagree	1,479	31.0%
No Basis for Opinion	31	1.6%	No Basis for Opinion	43	1.6%	No Basis for Opinion	2	1.7%	No Basis for Opinion	76	1.6%
TOTAL Responses	1,922	100.0%	TOTAL Responses	2,727	100.0%	TOTAL Responses	120	100.0%	TOTAL Responses	4,769	100.0%

Q2. The current campus policy that prohibits smoking within 10 feet of the entrances of all campus buildings should be changed to increase the distance that smoking is allowed from building entrances on campus.

Gender - I	MALE		Gender - FE	EMALE		Gender - TRANSG RESPON		/ NO	Gender - T	OTAL	
	<u>N</u>	%		<u>N</u>	%		<u>N</u>	%		<u>N</u>	%
Strongly Agree	684	35.6%	Strongly Agree	1,213	44.5%	Strongly Agree	29	24.2%	Strongly Agree	1,926	40.4%
Agree	389	20.2%	Agree	772	28.3%	Agree	19	15.8%	Agree	1,180	24.7%
Disagree	310	16.1%			13.3%	Disagree	24	20.0%	Disagree	696	14.6%
Strongly Disagree	453	23.6%	Strongly Disagree	255	9.4%	Strongly Disagree	40	33.3%	Strongly Disagree	748	15.7%
No Basis for Opinion	86	4.5%	No Basis for Opinion	125	4.6%	No Basis for Opinion	8	6.7%	No Basis for Opinion	219	4.6%
TOTAL Responses	1,922	100.0%	TOTAL Responses	2,727	100.0%	TOTAL Responses	120	100.0%	TOTAL Responses	4,769	100.0%

Q3. Smoking should be allowed in any outside area on campus.

Gender - I	MALE		Gender - FE	MALE		Gender - TRANSG RESPON		/ NO	Gender - T	OTAL	
	<u>N</u>	%		<u>N</u>	%		<u>N</u>	%		<u>N</u>	%
Strongly Agree	444	23.1%	Strongly Agree	273	10.0%	Strongly Agree	45	37.5%	Strongly Agree	762	16.0%
Agree	311	16.2%	Agree	344	12.6%	Agree	16	13.3%	Agree	671	14.1%
Disagree	463	24.1%	Disagree	824	30.2%	Disagree	25	20.8%	Disagree	1,312	27.5%
Strongly Disagree	658	34.2%	Strongly Disagree	1,214	44.5%	Strongly Disagree	31	25.8%	Strongly Disagree	1,903	39.9%
No Basis for Opinion	46	2.4%	No Basis for Opinion	72	2.6%	No Basis for Opinion	3	2.5%	No Basis for Opinion	121	2.5%
TOTAL Responses	1,922	100.0%	TOTAL Responses	2,727	100.0%	TOTAL Responses	120	100.0%	TOTAL Responses	4,769	100.0%

Response Frequencies to Smoke Free Campus Survey

Q1 through Q5 by What is your gender? (Q15)

Q4. The UO should become a smoke-free campus with the exception of designated outside smoking areas strategically located across campus.

Gender - I	MALE		Gender - FE	MALE		Gender - TRANSG RESPON		/ NO	Gender - T	OTAL	
	<u>N</u>	%		<u>N</u>	%		<u>N</u>	%		<u>N</u>	%
Strongly Agree	462	24.0%	Strongly Agree	829	30.4%	Strongly Agree	22	18.3%	Strongly Agree	1,313	27.5%
Agree	426	22.2%	Agree	849	31.1%	Agree	23	19.2%	Agree	1,298	27.2%
Disagree	393	20.4%	Disagree	554	20.3%	Disagree	28	23.3%	Disagree	975	20.4%
Strongly Disagree	597	31.1%	Strongly Disagree	419	15.4%	Strongly Disagree	43	35.8%	Strongly Disagree	1,059	22.2%
No Basis for Opinion	44	2.3%	3;		2.8%	No Basis for Opinion	4	3.3%	No Basis for Opinion	124	2.6%
TOTAL Responses	1,922	100.0%	TOTAL Responses	2,727	100.0%	TOTAL Responses	120	100.0%	TOTAL Responses	4,769	100.0%

Q5. The UO should become a smoke-free campus with no designated outside smoking areas.

Gender -	MALE		Gender - FE	EMALE		Gender - TRANSG RESPON		/ NO	Gender - T	OTAL	
	<u>N</u>	%		<u>N</u>	%		<u>N</u>	%		<u>N</u>	%
Strongly Agree	402	20.9%	Strongly Agree	597	21.9%	Strongly Agree	7	5.8%	Strongly Agree	1,006	21.1%
Agree	175	9.1%	Agree	346	12.7%	Agree	7	5.8%	<u> </u>		
Disagree	408	21.2%	Disagree	832	30.5%	Disagree	27	22.5%	Š Š		
Strongly Disagree	896	46.6%	Strongly Disagree	845	31.0%	Strongly Disagree	75	62.5%	Strongly Disagree	1,816	38.1%
No Basis for Opinion	41	2.1%	No Basis for Opinion	107	3.9%	No Basis for Opinion	4	3.3%	No Basis for Opinion	152	3.2%
TOTAL Responses	1,922	100.0%	TOTAL Responses	2,727	100.0%	TOTAL Responses	120	100.0%	TOTAL Responses	4,769	100.0%
Percent of Total Resp	onses:	40.3%			57.2%			2.5%			100.0%

Response Frequencies to Smoke Free Campus Survey

Q1 through Q5 by Which of the following best applies to you? (Q14 - Smoking Status)

Q1. The current campus policy that prohibits smoking within 10 feet of the entrances of all campus buildings is sufficient. Status - OCCASIONAL Status - REGULAR Status - TRYING TO QUIT Status - NEVER SMOKED Status - EX-SMOKER Status - TOTAL **SMOKER SMOKER** % Ν % % Ν % % Strongly Strongly Strongly Strongly Strongly Strongly Agree 325 10.4% Agree 173 23.5% Agree 42 45.2% Agree 264 44.1% Agree 149 68.0% Agree 953 20.0% 32.6% Agree 47 21.5% Agree Agree 516 16.5% Agree 174 23.7% Agree 28 30.1% Agree 195 960 20.1% 32.3% Disagree 78 13.0% Disagree 12 1.301 Disagree 1.008 191 26.0% Disagree 12 12.9% Disagree 5.5% Disagree 27.3% Strongly Strongly Strongly Strongly Strongly Strongly Disagree 1,226 39.2% Disagree 187 6 Disagree 8.6% Disagree 48 8.0% Disagree 10 4.6% Disagree 1,479 25.4% 31.0% No Basis for Opinion 49 1.6% Opinion 1.4% Opinion 3.2% Opinion 2.2% Opinion 0.5% Opinion 76 10 3 13 1.6% TOTAL 3,124 100% TOTAL 735 100% TOTAL 93 100% TOTAL 598 100% TOTAL 219 **100% TOTAL** 4,769 100%

Q2. The current campus policy that prohibits smoking within 10 feet of the entrances of all campus buildings should be changed to increase the distance that smoking is allowed from building entrances on campus.

Status - NI	EVER SI	MOKED	Status -	EX-SM	OKER	Status - Ti	RYING 1	ro QUIT	Status - SI	OCCAS MOKER	IONAL		- REGU MOKER		Statu	ıs - TOTA	AL
	<u>N</u>	%		<u>N</u>	%		<u>N</u>	%		<u>N</u>	%		<u>N</u>	%		<u>N</u>	%
Strongly Agree	1,572		Strongly Agree	262		Strongly Agree	13		Strongly Agree	69		Strongly Agree	10		Strongly Agree	1,926	40.4%
Agree	847	27.1%	Agree	173	23.5%	Agree	22	23.7%	Agree	110	18.4%	Agree	28	12.8%	Agree	1,180	24.7%
Disagree	316	10.1%	Disagree	127	17.3%	Disagree	22	23.7%	Disagree	183	30.6%	Disagree	48	21.9%	Disagree	696	14.6%
Strongly Disagree	244		Strongly Disagree	137		Strongly Disagree	34	36.6%	Strongly Disagree	210		Strongly Disagree	123		Strongly Disagree	748	15.7%
No Basis for Opinion	145	4.6%	No Basis for Opinion	36		No Basis for Opinion	2	2.2%	No Basis for Opinion	26		No Basis for Opinion	10	4.6%	No Basis for Opinion	219	4.6%
TOTAL	3,124	100%	TOTAL	735	100%	TOTAL	93	100%	TOTAL	598	100%	TOTAL	219	100%	TOTAL	4,769	100%

Response Frequencies to Smoke Free Campus Survey

Q1 through Q5 by Which of the following best applies to you? (Q14 - Smoking Status)

Q3. Sm	oking sh	ould be	allowed in a	ny outsi	de area	on campus.											
Status - N	EVER SI	MOKED	Status -	EX-SM	OKER	Status - Tl	RYING T	TO QUIT	Status - SI	OCCAS MOKER			- REGU MOKER	LAR	Statu	ıs - TOTA	AL
	<u>N</u>	%		<u>N</u>	%		<u>N</u>	%		<u>N</u>	%		<u>N</u>	%		<u>N</u>	%
Strongly Agree	212	6.8%	Strongly Agree	131		Strongly Agree	39		Strongly Agree	235		Strongly Agree	145		Strongly Agree	762	16.0%
Agree	318	10.2%	Agree	116	15.8%	Agree	24	25.8%	Agree	163	27.3%	Agree	50	22.8%	Agree	671	14.1%
Disagree	933	29.9%	Disagree	213	29.0%	Disagree	19	20.4%	Disagree	133	22.2%	Disagree	14	6.4%	Disagree	1,312	27.5%
Strongly Disagree	1,582	50.6%	Strongly Disagree	249		Strongly Disagree	10	10.8%	Strongly Disagree	53		Strongly Disagree	9		Strongly Disagree	1,903	39.9%
No Basis for Opinion	79	2.5%	No Basis for Opinion	26		No Basis for Opinion	1	1.1%	No Basis for Opinion	14		No Basis for Opinion	1	0.5%	No Basis for Opinion	121	2.5%
TOTAL	3,124	100%	TOTAL	735	100%	TOTAL	93	100%	TOTAL	598	100%	TOTAL	219	100%	TOTAL	4,769	100%

Q4. Th	ne UO sho	ould bec	ome a smok	ke-free c	ampus w	ith the exce	eption of	designa	ted outside	smoking	areas st	rategically le	ocated a	across ca	impus.		
Status - N	NEVER SI	MOKED	Status -	EX-SM	OKER	Status - Ti	RYING 1	ro QUIT	Status - SI	OCCASI MOKER	ONAL		- REGU MOKER		Statu	s - TOTA	\L
	<u>N</u>	%		<u>N</u>	%		<u>N</u>	%		<u>N</u>	%		<u>N</u>	%		<u>N</u>	%
Strongly Agree	1,063	34.0%	Strongly Agree	169	23.0%	Strongly Agree	9	9.7%	Strongly Agree	63		Strongly Agree	9		Strongly Agree	1,313	27.5%
Agree	991	31.7%	Agree	178	24.2%	Agree	15	16.1%	Agree	84	14.0%	Agree	30	13.7%	Agree	1,298	27.2%
Disagree	567	18.1%	Disagree	177	24.1%	Disagree	25	26.9%	Disagree	166	27.8%	Disagree	40	18.3%	Disagree	975	20.4%
Strongly Disagree	415	13.3%	Strongly Disagree	193	26.3%	Strongly Disagree	43	46.2%	Strongly Disagree	270		Strongly Disagree	138		Strongly Disagree	1,059	22.2%
No Basis for Opinion	88	2.8%	No Basis for Opinion	18	2.4%	No Basis for Opinion	1	1.1%	No Basis for Opinion	15		No Basis for Opinion	2		No Basis for Opinion	124	2.6%
TOTAL	3,124	100%	TOTAL	735	100%	TOTAL	93	100%	TOTAL	598	100%	TOTAL	219	100%	TOTAL	4,769	100%

Response Frequencies to Smoke Free Campus Survey

Q1 through Q5 by Which of the following best applies to you? (Q14 - Smoking Status)

Q5. Th	ne UO sho	uld bec	ome a smok	ce-free ca	ampus w	rith no desig	nated o	utside sr	noking area	S.							
Status - N	NEVER SI	MOKED	Status -	EX-SMC	OKER	Status - TI	RYING 1	O QUIT	Status - SI	OCCASI MOKER	ONAL		- REGU MOKER	LAR	Statu	ıs - TOTA	\L
	<u>N</u>	%		<u>N</u>	%		<u>N</u>	%		<u>N</u>	%		<u>N</u>	%		<u>N</u>	%
Strongly Agree	835	26.7%	Strongly Agree	132	18.0%	Strongly Agree	7	7.5%	Strongly Agree	26		Strongly Agree	6		Strongly Agree	1,006	21.1%
Agree	442	14.1%	Agree	65	8.8%	Agree	5	5.4%	Agree	14	2.3%	Agree	2	0.9%	Agree	528	11.1%
Disagree	976	31.2%	Disagree	184	25.0%	Disagree	8	8.6%	Disagree	87	14.5%	Disagree	12	5.5%	Disagree	1,267	26.6%
Strongly Disagree	747	23.9%	Strongly Disagree	338		Strongly Disagree	72	77.4%	Strongly Disagree	460		Strongly Disagree	199		Strongly Disagree	1,816	38.1%
No Basis for Opinion	124	4.0%	No Basis for Opinion	16	2.2%	No Basis for Opinion	1	1.1%	No Basis for Opinion	11		No Basis for Opinion	-		No Basis for Opinion	152	3.2%
TOTAL	3,124	100%	TOTAL	735	100%	TOTAL	93	100%	TOTAL	598	100%	TOTAL	219	100%	TOTAL	4,769	100%
	nt of Total esponses:	65.5%			15.4%			2.0%			12.5%			4.6%			100.0%

Response Frequencies to Smoke Free Campus Survey

Q1 through Q5 by <u>Do you have an illness or condition that makes you susceptible to physical difficulties as a result of being exposed to secondhand smoke?</u> (Q11)

Q1. The current campus policy that prohibits smoking within 10 feet of the entrances of all campus buildings is sufficient.

Condition	- NO		Condition	- YES		Condition -	TOTAL	
	<u>N</u>	%		<u>N</u>	%		<u>N</u>	%
Strongly Agree	895	23.4%	Strongly Agree	58	6.2%	Strongly Agree	953	20.0%
Agree	889	23.2%	Agree	71	7.6%	Agree	960	20.1%
Disagree	1,046	27.3%	Disagree	255	27.2%	Disagree	1,301	27.3%
Strongly Disagree	930	24.3%	Strongly Disagree	549	58.5%	Strongly Disagree	1,479	31.0%
No Basis for Opinion	71	1.9%	No Basis for Opinion	5	0.5%	No Basis for Opinion	76	1.6%
TOTAL Responses	OTAL Responses 3,831 100.0% TOTAL Responses		938	100.0%	TOTAL Responses	4,769	100.0%	

Q2. The current campus policy that prohibits smoking within 10 feet of the entrances of all campus buildings should be changed to increase the distance that smoking is allowed from building entrances on campus.

Condition	- NO		Condition -	- YES		Condition -	TOTAL	
	<u>N</u>	%		<u>N</u>	%		<u>N</u>	%
Strongly Agree	1,301	34.0%	Strongly Agree	625	66.6%	Strongly Agree	1,926	40.4%
Agree	1,000	26.1%	Agree	180	19.2%	Agree	1,180	24.7%
Disagree	639	16.7%	Disagree	57	6.1%	Disagree	696	14.6%
Strongly Disagree	699	18.2%	Strongly Disagree	49	5.2%	Strongly Disagree	748	15.7%
No Basis for Opinion	192	5.0%	No Basis for Opinion	27	2.9%	No Basis for Opinion	219	4.6%
TOTAL Responses	3,831	100.0%	TOTAL Responses	938	100.0%	TOTAL Responses	4,769	100.0%

Q3. Smoking shoul	d be allo	wed in a	ny outside area on cam	pus.				
Condition	- NO		Condition	- YES		Condition -	TOTAL	
	<u>N</u>	%		<u>N</u>	%		<u>N</u>	%
Strongly Agree	720	18.8%	Strongly Agree	42	4.5%	Strongly Agree	762	16.0%
Agree	621	16.2%	Agree	50	5.3%	Agree	671	14.1%
Disagree	1,101	28.7%	Disagree	211	22.5%	Disagree	1,312	27.5%
Strongly Disagree	1,289	33.6%	Strongly Disagree	614	65.5%	Strongly Disagree	1,903	39.9%
No Basis for Opinion	100	2.6%	No Basis for Opinion	21	2.2%	No Basis for Opinion	121	2.5%
TOTAL Responses	3,831	100.0%	TOTAL Responses	938	100.0%	TOTAL Responses	4,769	100.0%

Response Frequencies to Smoke Free Campus Survey

Q1 through Q5 by <u>Do you have an illness or condition that makes you susceptible to physical difficulties as a result of being exposed to secondhand smoke?</u> (Q11)

Q4. The UO should become a smoke-free campus with the exception of designated outside smoking areas strategically located across campus.

Condition	- NO		Condition	- YES		Condition -	TOTAL	
	<u>N</u>	%		<u>N</u>	%		<u>N</u>	%
Strongly Agree	915	23.9%	Strongly Agree	398	42.4%	Strongly Agree	1,313	27.5%
Agree	1,018	26.6%	Agree	280	29.9%	Agree	1,298	27.2%
Disagree	847	22.1%	Disagree	128	13.6%	Disagree	975	20.4%
Strongly Disagree	944	24.6%	Strongly Disagree	115	12.3%	Strongly Disagree	1,059	22.2%
No Basis for Opinion	107	2.8%	No Basis for Opinion	17	1.8%	No Basis for Opinion	124	2.6%
TOTAL Responses 3,831 100.0% TOTAL Responses		938	100.0%	TOTAL Responses	4,769	100.0%		

Condition	- NO		Condition	- YES		Condition -	TOTAL			
	<u>N</u>	%		<u>N</u>	%		<u>N</u>	%		
Strongly Agree	618	16.1%	Strongly Agree	388	41.4%	Strongly Agree	1,006	21.1%		
Agree	402	10.5%	Agree	126	13.4%	Agree	528	11.1%		
Disagree	1,002	26.2%	Disagree	265	28.3%	Disagree	1,267	26.6%		
Strongly Disagree	1,686	44.0%	Strongly Disagree	130	13.9%	Strongly Disagree	1,816	38.1%		
No Basis for Opinion	123	3.2%	No Basis for Opinion	29	3.1%	No Basis for Opinion	152	3.2%		
TOTAL Responses	3,831	100.0%	TOTAL Responses	938	100.0%	TOTAL Responses	4,769	100.0%		
Percent of Total Respo	nses:	80.3%			19.7%		100.09			

Response Frequencies to Smoke Free Campus Survey

Q1 through Q5 by Please indicate your campus affiliation: (Q16)

Q1. The current campus policy that prohibits smoking within 10 feet of the entrances of all campus buildings is sufficient.

Affiliation - F	ACULTY		Affiliation - OFFICE	ER OF A	DMIN.	Affiliation - CLASS	SIFIED S	TAFF	Affiliation - GRADU	ATE STU	DENT
	<u>N</u>	%									
Strongly Agree	54	13.3%	Strongly Agree	45	13.2%	Strongly Agree	108	20.0%	Strongly Agree	129	18.89
Agree	66	16.2%	Agree	52	15.2%	Agree	93	17.2%	Agree	143	20.8%
Disagree	137	33.7%	Disagree	108	31.6%	Disagree	176	32.5%	Disagree	199	28.9%
Strongly Disagree	143	35.1%	Strongly Disagree	134	39.2%	Strongly Disagree	157	29.0%	Strongly Disagree	205	29.8%
No Basis for Opinion	7	1.7%	No Basis for Opinion	3	0.9%	No Basis for Opinion	7	1.3%	No Basis for Opinion	12	1.7%
TOTAL Responses	407	100.0%	TOTAL Responses	342	100.0%	TOTAL Responses	541	100.0%	TOTAL Responses	688	100.0%

Q1. The current campus policy that prohibits smoking within 10 feet of the entrances of all campus buildings is sufficient.

Affiliation - STUDE	NT, FR	& SO	Affiliation - STUDE	ENT, JR	& SR	Affiliation - ALL U	G STUDI	ENTS	Affiliation -	TOTAL	
	<u>N</u>	%									
Strongly Agree	283	22.7%	Strongly Agree	334	21.6%	Strongly Agree	617	22.1%	Strongly Agree	953	20.0%
Agree	289	23.2%	Agree	317	20.5%	Agree	606	21.7%	Agree	960	20.1%
Disagree	295	23.7%	Disagree	386	25.0%	Disagree	681	24.4%	Disagree	1,301	27.3%
Strongly Disagree	349	28.1%	Strongly Disagree	491	31.7%	Strongly Disagree	840	30.1%	Strongly Disagree	1,479	31.0%
No Basis for Opinion	28	2.3%	No Basis for Opinion	19	1.2%	No Basis for Opinion	47	1.7%	No Basis for Opinion	76	1.6%
TOTAL Responses	1,244	100.0%	TOTAL Responses	1,547	100.0%	TOTAL Responses	2,791	100.0%	TOTAL Responses	4,769	100.0%

Response Frequencies to Smoke Free Campus Survey

Q1 through Q5 by Please indicate your campus affiliation: (Q16)

Q2. The current campus policy that prohibits smoking within 10 feet of the entrances of all campus buildings should be changed to increase the distance that smoking is allowed from building entrances on campus.

Affiliation - F	ACULTY	•	Affiliation - OFFICE	R OF A	DMIN.	Affiliation - CLASS	SIFIED S	TAFF	Affiliation - GRADU	ATE STU	JDENT
	<u>N</u>	%									
Strongly Agree	188	46.2%	Strongly Agree	176	51.5%	Strongly Agree	226	41.8%	Strongly Agree	264	38.4%
Agree	110	27.0%	Agree	77	22.5%	Agree	143	26.4%	Agree	190	27.6%
Disagree	45	11.1%	Disagree	46	13.5%	Disagree	73	13.5%	Disagree	110	16.0%
Strongly Disagree	45	11.1%	Strongly Disagree	28	8.2%	Strongly Disagree	74	13.7%	Strongly Disagree	90	13.1%
No Basis for Opinion	19	4.7%	No Basis for Opinion	15	4.4%	No Basis for Opinion	25	4.6%	No Basis for Opinion	34	4.9%
TOTAL Responses	407	100.0%	TOTAL Responses	342	100.0%	TOTAL Responses	541	100.0%	TOTAL Responses	688	100.0%

Q2. The current campus policy that prohibits smoking within 10 feet of the entrances of all campus buildings should be changed to increase the distance that smoking is allowed from building entrances on campus.

Affiliation - STUDI	ENT, FR	& SO	Affiliation - STUDE	ENT, JR	& SR	Affiliation - ALL U	G STUDI	ENTS	Affiliation -	TOTAL	
	<u>N</u>	%									
Strongly Agree	476	38.3%	Strongly Agree	596	38.5%	Strongly Agree	1,072	38.4%	Strongly Agree	1,926	40.4%
Agree	275	22.1%	Agree	385	24.9%	Agree	660	23.6%	Agree	1,180	24.7%
Disagree	179	14.4%	Disagree	243	15.7%	Disagree	422	15.1%	Disagree	696	14.6%
Strongly Disagree	255	20.5%	Strongly Disagree	256	16.5%	Strongly Disagree	511	18.3%	Strongly Disagree	748	15.7%
No Basis for Opinion	59	4.7%	No Basis for Opinion	67	4.3%	No Basis for Opinion	126	4.5%	No Basis for Opinion	219	4.6%
TOTAL Responses	1,244	100.0%	TOTAL Responses	1,547	100.0%	TOTAL Responses	2,791	100.0%	TOTAL Responses	4,769	100.0%

Response Frequencies to Smoke Free Campus Survey

Q1 through Q5 by Please indicate your campus affiliation: (Q16)

Q3.	Smoking should be allowed in an	y outside area on campus.

Affiliation - F	Affiliation - FACULTY			R OF A	DMIN.	Affiliation - CLASS	SIFIED S	TAFF	Affiliation - GRADU	ATE STU	IDENT
	<u>N</u>	%		<u>N</u>	%		<u>N</u>	%		<u>N</u>	%
Strongly Agree	38	9.3%	Strongly Agree	29	8.5%	Strongly Agree	74	13.7%	Strongly Agree	95	13.8%
Agree	44	10.8%	Agree	50	14.6%	Agree	83	15.3%	Agree	99	14.49
Disagree	117	28.7%	Disagree	102	29.8%	Disagree	180	33.3%	Disagree	198	28.8%
Strongly Disagree	200	49.1%	Strongly Disagree	156	45.6%	Strongly Disagree	190	35.1%	Strongly Disagree	280	40.7%
No Basis for Opinion	8	2.0%	No Basis for Opinion	5	1.5%	No Basis for Opinion	14	2.6%	No Basis for Opinion	16	2.3%
TOTAL Responses	407	100.0%	TOTAL Responses	342	100.0%	TOTAL Responses	541	100.0%	TOTAL Responses	688	100.0%

Q3. Smoking should be allowed in any outside area on campus.

Affiliation - STUDE	NT, FR	& SO	Affiliation - STUDE	Affiliation - ALL U	G STUDE	ENTS	Affiliation - TOTAL				
	<u>N</u>	%		<u>N</u>	%		<u>N</u>	%		<u>N</u>	%
Strongly Agree	251	20.2%	Strongly Agree	275	17.8%	Strongly Agree	526	18.8%	Strongly Agree	762	16.0%
Agree	185	14.9%	Agree	210	13.6%	Agree	395	14.2%	Agree	671	14.1%
Disagree	298	24.0%	Disagree	417	27.0%	Disagree	715	25.6%	Disagree	1,312	27.5%
Strongly Disagree	470	37.8%	Strongly Disagree	607	39.2%	Strongly Disagree	1,077	38.6%	Strongly Disagree	1,903	39.9%
No Basis for Opinion	40	3.2%	No Basis for Opinion	38	2.5%	No Basis for Opinion	78	2.8%	No Basis for Opinion	121	2.5%
TOTAL Responses	1,244	100.0%	TOTAL Responses	1,547	100.0%	TOTAL Responses	2,791	100.0%	TOTAL Responses	4,769	100.0%

Response Frequencies to Smoke Free Campus Survey

Q1 through Q5 by Please indicate your campus affiliation: (Q16)

Q4. The UO should become a smoke-free campus with the exception of designated outside smoking areas strategically located across campus.

Affiliation - F	ACULTY	,	Affiliation - OFFICE	R OF A	DMIN.	Affiliation - CLASS	SIFIED S	TAFF	Affiliation - GRADU	ATE STU	Affiliation - GRADUATE STUDENT			
	<u>N</u>	%												
Strongly Agree	122	30.0%	Strongly Agree	111	32.5%	Strongly Agree	140	25.9%	Strongly Agree	176	25.6%			
Agree	119	29.2%	Agree	92	26.9%	Agree	146	27.0%	Agree	208	30.2%			
Disagree	90	22.1%	Disagree	73	21.3%	Disagree	132	24.4%	Disagree	134	19.5%			
Strongly Disagree	70	17.2%	Strongly Disagree	57	16.7%	Strongly Disagree	112	20.7%	Strongly Disagree	149	21.7%			
No Basis for Opinion	6	1.5%	No Basis for Opinion	9	2.6%	No Basis for Opinion	11	2.0%	No Basis for Opinion	21	3.1%			
TOTAL Responses	407	100.0%	TOTAL Responses	342	100.0%	TOTAL Responses	541	100.0%	TOTAL Responses	688	100.0%			

Q4. The UO should become a smoke-free campus with the exception of designated outside smoking areas strategically located across campus.

Affiliation - STUDE	NT, FR	& SO	Affiliation - STUDE	ENT, JR	& SR	Affiliation - ALL U	G STUDI	ENTS	Affiliation -	TOTAL	
	<u>N</u>	%									
Strongly Agree	323	26.0%	Strongly Agree	441	28.5%	Strongly Agree	764	27.4%	Strongly Agree	1,313	27.5%
Agree	336	27.0%	Agree	397	25.7%	Agree	733	26.3%	Agree	1,298	27.2%
Disagree	242	19.5%	Disagree	304	19.7%	Disagree	546	19.6%	Disagree	975	20.4%
Strongly Disagree	305	24.5%	Strongly Disagree	366	23.7%	Strongly Disagree	671	24.0%	Strongly Disagree	1,059	22.2%
No Basis for Opinion	38	3.1%	No Basis for Opinion	39	2.5%	No Basis for Opinion	77	2.8%	No Basis for Opinion	124	2.6%
TOTAL Responses	1,244	100.0%	TOTAL Responses	1,547	100.0%	TOTAL Responses	2,791	100.0%	TOTAL Responses	4,769	100.0%

Response Frequencies to Smoke Free Campus Survey

Q1 through Q5 by Please indicate your campus affiliation: (Q16)

Q5. The UO should become a smoke-free campus with no designated	outside smoking areas.
---	------------------------

Affiliation - F	ACULTY		Affiliation - OFFICE	R OF A	DMIN.	Affiliation - CLASS	SIFIED S	TAFF	Affiliation - GRADU	ATE STU	DENT
	<u>N</u>	%		<u>N</u>	%		<u>N</u>	%		<u>N</u>	%
Strongly Agree	107	26.3%	Strongly Agree	79	23.1%	Strongly Agree	98	18.1%	Strongly Agree	137	19.99
Agree	60	14.7%	Agree	35	10.2%	Agree	49	9.1%	Agree	83	12.19
Disagree	131	32.2%	Disagree	99	28.9%	Disagree	159	29.4%	Disagree	210	30.5%
Strongly Disagree	101	24.8%	Strongly Disagree	118	34.5%	Strongly Disagree	218	40.3%	Strongly Disagree	241	35.0%
No Basis for Opinion	8	2.0%	No Basis for Opinion	11	3.2%	No Basis for Opinion	17	3.1%	No Basis for Opinion	17	2.5%
TOTAL Responses	407	100.0%	TOTAL Responses	342	100.0%	TOTAL Responses	541	100.0%	TOTAL Responses	688	100.0%
Percent of Total Resp	rcent of Total Responses: 8.5%				7.2%		11.3%				14.4%

Q5. The UO should become a smoke-free campus with no designated outside smoking areas.

Affiliation - STUD	ENT, FR	& SO	Affiliation - STUDE	ENT, JR	& SR	Affiliation - ALL U	G STUDI	ENTS	Affiliation -	TOTAL	
	<u>N</u>	%		<u>N</u>	%		<u>N</u>	%		<u>N</u>	%
Strongly Agree	253	20.3%	Strongly Agree	332	21.5%	Strongly Agree	585	21.0%	Strongly Agree	1,006	21.19
Agree	136	10.9%	Agree	165	10.7%	Agree	301	10.8%	Agree	528	11.19
Disagree	304	24.4%	Disagree	364	23.5%	Disagree	668	23.9%	Disagree	1,267	26.6%
Strongly Disagree	511	41.1%	Strongly Disagree	627	40.5%	Strongly Disagree	1,138	40.8%	Strongly Disagree	1,816	38.1%
No Basis for Opinion	40	3.2%	No Basis for Opinion	59	3.8%	No Basis for Opinion	99	3.5%	No Basis for Opinion	152	3.2%
TOTAL Responses	1,244	100.0%	TOTAL Responses	1,547	100.0%	TOTAL Responses	2,791	100.0%	TOTAL Responses	4,769	100.0%
Percent of Total Resp	cent of Total Responses: 26.1%				32.4%		58.5%				100.0%

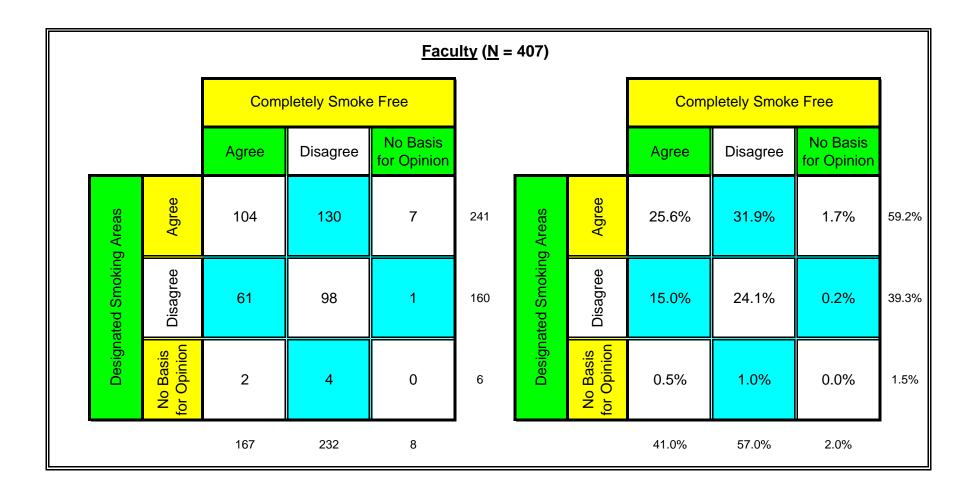
Response Frequencies to Smoke Free Campus Survey

				Total Parti	<u>cipants</u>	(<u>N</u> = 4,7	769)				
		Comp	oletely Smoke	e Free				Comp	oletely Smoke	e Free	
		Agree	Disagree	No Basis for Opinion				Agree	Disagree	No Basis for Opinion	
g Areas	Agree	1,008	1,482	121	2,611	g Areas	Agree	21.1%	31.1%	2.5%	54.7%
ated Smoking Areas	Disagree	490	1,536	8	2,034	ated Smoking Areas	Disagree	10.3%	32.2%	0.2%	42.7%
Designated	No Basis for Opinion	36	65	23	124	Designated	No Basis for Opinion	0.8%	1.4%	0.5%	2.6%
		1,534	3,083	152	-			32.2%	64.6%	3.2%	

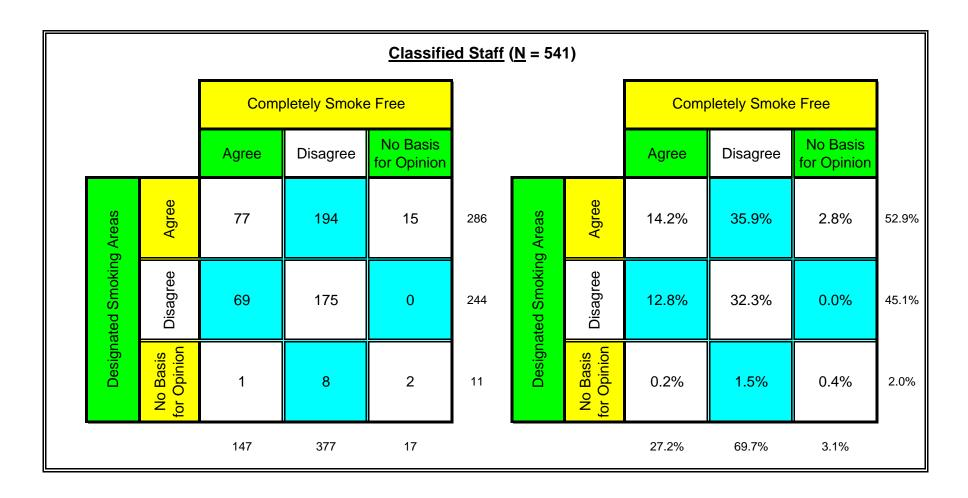
Response Frequencies to Smoke Free Campus Survey

				All Emplo	oyees (<u>N</u>	<u>N</u> = 1,29	0)				
		Comp	oletely Smoke	e Free				Comp	oletely Smoke	e Free	
		Agree	Disagree	No Basis for Opinion				Agree	Disagree	No Basis for Opinion	
g Areas	Agree	251	449	30	730	g Areas	Agree	19.5%	34.8%	2.3%	56.6%
ated Smoking	Disagree	169	362	3	534	ated Smoking Areas	Disagree	13.1%	28.1%	0.2%	41.4%
Designated	No Basis for Opinion	8	15	3	26	Designated	No Basis for Opinion	0.6%	1.2%	0.2%	2.0%
		428	826	36				33.2%	64.0%	2.8%	

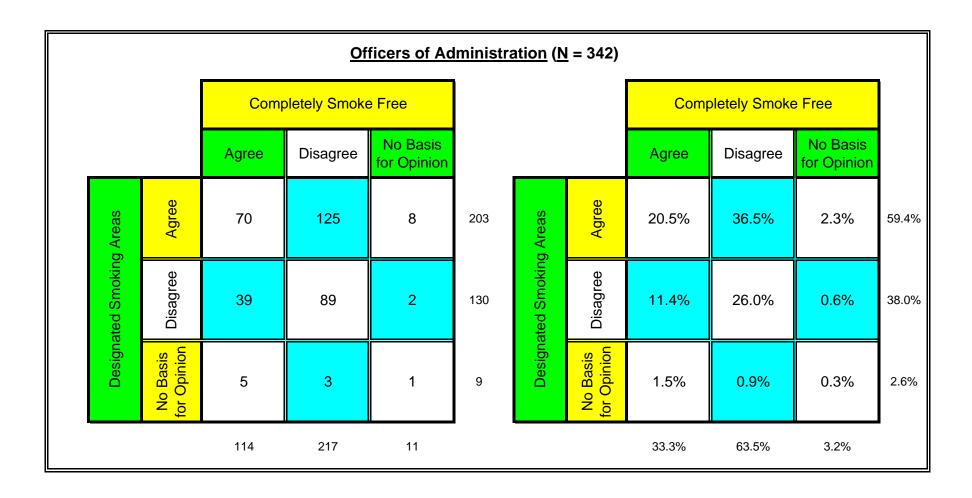
Response Frequencies to Smoke Free Campus Survey



Response Frequencies to Smoke Free Campus Survey



Response Frequencies to Smoke Free Campus Survey



Response Frequencies to Smoke Free Campus Survey

				All Stud	lents (N	= 3,479))				
		Comp	oletely Smoke	e Free				Comp	oletely Smoke	e Free	
		Agree	Disagree	No Basis for Opinion				Agree	Disagree	No Basis for Opinion	
g Areas	Agree	757	1,033	91	1,881	g Areas	Agree	21.8%	29.7%	2.6%	54.1%
ated Smoking Areas	Disagree	321	1,174	5	1,500	ated Smoking Areas	Disagree	9.2%	33.7%	0.1%	43.1%
Designated	No Basis for Opinion	28	50	20	98	Designated	No Basis for Opinion	0.8%	1.4%	0.6%	2.8%
		1,106	2,257	116	-			31.8%	64.9%	3.3%	-

Response Frequencies to Smoke Free Campus Survey

				<u>Graduate</u>	Student	<u>s (N</u> = 6	588)				
		Comp	oletely Smoke	e Free				Comp	oletely Smoke	e Free	
		Agree	Disagree	No Basis for Opinion				Agree	Disagree	No Basis for Opinion	
g Areas	Agree	153	218	13	384	g Areas	Agree	22.2%	31.7%	1.9%	55.8%
ated Smoking Areas	Disagree	64	219	0	283	ated Smoking Areas	Disagree	9.3%	31.8%	0.0%	41.1%
Designated	No Basis for Opinion	3	14	4	21	Designated	No Basis for Opinion	0.4%	2.0%	0.6%	3.1%
		220	451	17	-			32.0%	65.6%	2.5%	-

Response Frequencies to Smoke Free Campus Survey

			<u>Un</u>	dergraduat	e Stude	<u>nts</u> (<u>N</u> =	= 2,791)				
		Comp	oletely Smoke	e Free				Comp	e Free		
		Agree	Disagree	No Basis for Opinion				Agree	Disagree	No Basis for Opinion	
g Areas	Agree	604	815	78	1,497	g Areas	Agree	21.6%	29.2%	2.8%	53.6%
ated Smoking Areas	Disagree	257	955	5	1,217	ated Smoking Areas	Disagree	9.2%	34.2%	0.2%	43.6%
Designated	No Basis for Opinion	25	36	16	77	Designated	No Basis for Opinion	0.9%	1.3%	0.6%	2.8%
		886	1,806	99				31.7%	64.7%	3.5%	-

Response Frequencies to Smoke Free Campus Survey

				Male	<u>s (N</u> = 1	,922)					
		Comp	oletely Smoke	e Free				Comp	oletely Smoke	e Free	
		Agree	Disagree	No Basis for Opinion				Agree	Disagree	No Basis for Opinion	
g Areas	Agree	382	474	32	888	g Areas	Agree	19.9%	24.7%	1.7%	46.2%
ated Smoking Areas	Disagree	182	805	3	990	ated Smoking Areas	Disagree	9.5%	41.9%	0.2%	51.5%
Designated	No Basis for Opinion	13	25	6	44	Designated	No Basis for Opinion	0.7%	1.3%	0.3%	2.3%
		577	1,304	41	-			30.0%	67.8%	2.1%	-

Response Frequencies to Smoke Free Campus Survey

